

The Central Asian Supercourse to Increase Scientific Productivity

Faina Linkov¹, Robert Guzman², Sean Soisson³, Kyle E. Freese¹, Aamir H. Sheikh⁴, Eugene Shubnikov⁵, Ronald E. LaPorte⁶

¹Magee-Women's Research Institute, University of Pittsburgh; ²iSchool, University of Pittsburgh; ³Gynecologic Oncology, Magee-Women's Hospital; ⁴Dietrich School of Arts and Sciences, University of Pittsburgh; ⁵Institute of Internal Medicine, Novosibirsk, Russia; ⁶Graduate School of Public Health, Department of Epidemiology, University of Pittsburgh

Vol. 2, No. 1 (2013) | ISSN 2166-7403 (Online) DOI 10.5195/cajgh.2013.46 | http://cajgh.pitt.edu

(cc) BY

New articles in this journal are licensed under a Creative Commons Attribution 3.0 United States License.



This site is published by the <u>University Library System</u> of the <u>University of Pittsburgh</u> as part of its <u>D</u>-<u>Scribe Digital Publishing Program</u> and is cosponsored by the <u>University of Pittsburgh Press</u>. The Central Asian Supercourse to Increase Scientific Productivity

Faina Linkov¹, Robert Guzman², Sean Soisson³, Kyle Freese¹, Aamir H. Sheikh⁴, Eugene Shubnikov⁵, Ronald E. LaPorte⁶

¹Magee-Women's Research Institute, University of Pittsburgh; ²iSchool, University of Pittsburgh; ³Gynecologic Oncology, Magee-Women's Hospital; ⁴Dietrich School of Arts and Sciences, University of Pittsburgh; ⁵Institute of Internal Medicine, Novosibirsk, Russia; ⁶Graduate School of Public Health, Department of Epidemiology, University of Pittsburgh

Editorial

Introduction to Central Asia

The Central Asian countries of Uzbekistan, Turkmenistan, Kazakhstan, Tajikistan and Kyrgyzstan are tied together with similar histories and genetic heritage. Historically, these countries formed from nomadic populations along the Silk Road with common cultures, religions, and languages. They also have similar health patterns and life expectancies (Uzbekistan, 67.2, Kazakhstan, 67.0, Tajikistan, 66.7, Kyrgyzstan, 65.9 and Turkmenistan, 63.2) which are near to the global average life expectancy.¹

Figure 1: The countries of Central Asia

Since World War II, Central Asian countries have demonstrated a rapid increase in life expectancy, although there is still a large gap between genders.² Each country underwent the epidemiological transition, where life expectancy rose due to a major reduction of infectious diseases and an unmasking of chronic diseases including: diabetes,³ cardiovascular disease, cancer, stroke, COPD, and injuries. Mortality patterns are virtually the same across Central Asia⁴ with variations attributed mainly to differences in lifestyles.⁵

Research in Central Asia

Overall, these countries have had little research collaboration despite sharing similar geographic locations environments, and migration patterns. Central Asian scientific productivity was determined by examining the publication rates for the five Central Asian countries (Table 1). Every country is well below the average worldwide publication rate of countries across the world. Countries such as Ukraine (ranked 38 among all UN recognized countries), Malaysia (43), and Kenya (65) have substantially higher productivity than Central Asian countries.⁶

Table 1: The rate of publication for the Central Asian countries and their ranking worldwide.

The publication numbers presented in Table 1 represent data from 1993-2010. There are only about 450 publications per year from Uzbekistan and only nine per year from the entire country of Turkmenistan. The five Central Asian countries average only 180 articles per year. In contrast, the annual rate of publication in the U.S. is 409,430 per year, over 2,200 times greater than the average publications per year in

This work is licensed under a Creative Commons Attribution 3.0 United States License.

This journal is published by the <u>University Library System</u> of the <u>University of Pittsburgh</u> as part of its <u>D-Scribe Digital Publishing Program</u>, and is cosponsored by the <u>University of Pittsburgh Press</u>.



Central Asian Journal of Global Health

Volume 2, No. 1 (2013) | ISSN 2166-7403 (online) | DOI 10.5195/cajgh.2013.46 | http://cajgh.pitt.edu

CENTRAL ASIAN JOURNAL OF GLOBAL HEALTH

each of the Central Asian countries. As presented in Figure 2, there are countries that are adjacent to Central Asian countries, such as Iran, with 40 times the number of articles published (9,257 per year) and Pakistan with 11 times more, 2,944 per year).⁶

Figure 2: Comparison of number of publications from countries adjacent to Central Asia and the countries of Central Asia.

The scientific disciplines of these publications are similar across these countries. The majority are in physics, chemistry, mathematics, and to a lesser extent, agriculture. There is a paucity of publications in medicine, public health, and social sciences. Clearly, it is important to boost the scientific culture of these countries, especially in the little represented areas.

Scientific Hope

Despite the rates of publications being low, there has been a significant increase since 1993, as shown in Figure 3. In Uzbekistan and Kazakhstan, the rise has been substantial, with close to a 100% increase in the number of publications. Moreover, scientists in all five countries have begun collaborating with each other in other countries in the region, as seen in Figure 4. This has nearly doubled international collaboration for all countries in the region. Additionally, over 50% of the articles produced have authors from more than one country. This clearly demonstrates that there is an interest and desire for regional collaboration.⁶

Figure 3 Articles published in the Central Asian countries by year.

Figure 4: The percentage of articles written in the Central Asian countries which are written with a coauthor from another country.

The general conclusion is that rates of scientific productivity are relatively low in Central Asia and that focus has been almost exclusively on the "hard sciences" with little global health and behavioral research. However, we are seeing a rise in scientific productivity as well as an interest in international collaboration.

The Supercourse Team's Role

Our mission is to build capacity to improve scientific productivity in Central Asian countries. We hope to double the number of publications coming from the region in the next five years through building a global network of scientists, fostering research training, and providing access to broadband connectivity for scientific communication and the sharing of knowledge.

The first element required to improve scientific productivity is to provide networking for the universities in this region. This will lead to the free flow of ideas within and across borders. Secondly, it it is necessary to build a system that will provide training in research. This will be accomplished by creating programs and bolstering classroom research training by creating a Central Asian Supercourse. Finally a human scientific network in these countries will enable people to learn from each other within their countries, the region, and with the world.

CAREN: (Central Asian Research and Education Network)

The implementation of fiber optic networking for universities in the region will facilitate collaboration between investigators at multiple institutions and will

This work is licensed under a Creative Commons Attribution 3.0 United States License.



This journal is published by the <u>University Library System</u> of the <u>University of Pittsburgh</u> as part of its <u>D-Scribe Digital Publishing Program</u>, and is cosponsored by the <u>University of Pittsburgh Press</u>.

improve research capacity. Launched in January 2009, the Central Asian Research and Education Network (CAREN) is a high-capacity regional research and education network that provides high-speed internet for universities and research centers. The CAREN project, which evolved from the Silk Project funded by the European Commission (EC), is nearing completion. The goal of this project is to improve research collaboration within the region and worldwide. This fiber optic backbone provides the superhighway for research and training programs.⁷

To date, CAREN has networked over onemillion users in more than 200 universities and facilitates joint regional and global projects. The user communities for CAREN include: distance learning, environmental studies, seismology, telemedicine, and textile research. The CAREN project will next link Central Asia and Europe to connect researchers across the world, increasing the collaboration and fostering development.⁴

The Central Asian Supercourse

Supercourse is a unique combination of a human network and a digital network containing state of the art content about global health and prevention The Supercourse model is very simple. The Central Asian Scientific Supercourse team has built a global network of over 50,000 primarily academic faculty members from 174 countries. The network contains 4855 PowerPoint lectures including: 77 from Nobel Prize laureates, 300 from IOM/NAS members, several lectures from the past two directors of the NIH and CDC, and the US Surgeon general. On average, each of the authors in the Supercourse has published 100 articles.⁸

These lectures can be distributed to faculty across the world, and can be used to compile cohesive lectures and presentations from disparate sources. For example, and educator using Supercourse might select five slides from Peter Bennett, an expert on diabetes, eight from their own lectures, and ten from scientists in Europe. Through the Supercourse, teachers are empowered by having access to current, state-of-the-art lecture material.

There are 31 different languages represented in the Supercourse, with over 200 lectures in Russian, and several in Uzbek and Turkmen. The Central Asian Journal of Global Health (<u>cajgh.pitt.edu</u>) is a product of extensive scientific networking and capacity of the Supercourse Project.

Utilization of Supercourse in Central Asia

Scientists from Central Asia are already participating in the Supercourse. Over 60 faculty members from the region are involved (200 accessing the site within the past 12 months), with most of the lectures from within the region coming from Kazakhstan. In addition, all of the medical schools in the region are connected with the Supercourse and to each other via CAREN.

Supercourse is a two-way street on which scientists in Central Asia and around the globe share their knowledge. We have already seen the benefits of this exchange through the 46 outstanding lectures prepared by participating faculty. These lectures were of interest to the world as they received 913 page views from outside the region, primarily from Europe and the U.S.

Clearly, there is an interest in building research capacity as well as in sharing knowledge within the region. The Central Asian Supercourse facilitates network fulfills this need. The origins of the Central Asian Supercourse can be found at: <u>http://www.pitt.edu/~super1/faculty/centralasia.htm</u>. Its growth will be monitored as it becomes connected to the CAREN network.

This work is licensed under a Creative Commons Attribution 3.0 United States License.

This journal is published by the <u>University Library System</u> of the <u>University of Pittsburgh</u> as part of its <u>D-Scribe Digital Publishing Program</u>, and is cosponsored by the <u>University of Pittsburgh Press</u>.



Central Asian Journal of Global Health

Mobile Global Health

The field of "Mobile Global Health" represents the applications of cellular telephone technology to global health and prevention. It is expected that the number of cell phones will be equal to the number of people on earth in the next five years, which means that the vast majority of the global population will be accessible via cell phone. There are especially exciting implications for this trend in Central Asia, where cell phone use is already rising as shown in figure 5.^{9,10}

Figure 5: The number of cell phone subscriptions (in millions) for each of the Central Asian countries.

Furthermore, Supercourse developer Eric Marler has been capturing all the phone applications pertaining to science.¹¹ In just the last few months, nine applications have appeared from Central Asia; however, none of these are for science, and instead are focused on the travel industry.

Conclusion

The Central Asian countries of Uzbekistan, Turkmenistan, Kazakhstan, Tajikistan and Kyrgyzstan are primed for an increase in scientific productivity, measured by anticipated increase in peer reviewed scientific publications. Since the use of cellular/mobile devices is increasing in Central Asia, we support establishing a new field called "Mobile Global Health". With the help of the CAREN project and our Central Asian Supercourse Team, the region will be able to utilize computer and human networks in order to share scientific research and reach out to each other and around the world.

References

1. Life Expectancy At Birth. The World Factbook [Internet]. 2009 [cited 2013 Mar 15]. Available from: https://www.cia.gov/library/publications/the-worldfactbook/rankorder/2102rank.html.

2. Cashin C, Borowitz M, Zuess O. The gender gap in primary health care resource utilization in Central Asia. Health Policy Plan. 2002;17(3):264-72.

3. Danaei G, Finucane MM, Lu Y, Singh GM, Cowan MJ, Paciorek CJ; et al. National, regional, and global trends in fasting plasma glucose and diabetes prevalence since 1980: systematic analysis of health examination surveys and epidemiological studies with 370 country-years and 2.7 million participants. Lancet. 2011 Jul 2;378(9785):31-40.

4. LaPorte RE. Epidemiologic Transition [Internet]. Pittsburgh, PA: University of Pittsburgh; 2000 [updated 2006 Mar 3; cited 2013 Mar 15]. Available from: http://www.pitt.edu/~super1/lecture/lec0022/.

5. Cockerham WC, Hinote BP, Abbott P, Haerpfer C. Health lifestyles in central Asia: the case of Kazakhstan and Kyrgyzstan. Social Science & Medicine. 2004;59(7):1409-21.

6. SCImago. SJR — SCImago Journal & Country Rank. 2007 [cited 2013 Mar 15]. Available from: http://www.scimagojr.com/countryrank.php.

7. DANTE. CAREN. [cited 2012 Mar 15]. Available from: http://caren.dante.net/.

8. Supercourse. Available from: http://www.pitt.edu/~super1/index.htm.

9. International Telecommunition Union. Key Global Telecom Indicators for the World Telecommunication Service Sector. 2011 [updated 2012 Jun 29; cited 2013 Mar 15]; Available from: <u>http://www.itu.int/ITU-</u> D/ict/statistics/at_glance/KeyTelecom.html.

 10.
 The World Bank. Mobile cellular subscriptions 2012 [cited

 2012
 Mar
 15];
 Available
 from:

 http://data.worldbank.org/indicator/IT.CEL.SETS/countries/1W
 ?display=default.

This work is licensed under a Creative Commons Attribution 3.0 United States License.



This journal is published by the <u>University Library System</u> of the <u>University of Pittsburgh</u> as part of its <u>D-Scribe Digital Publishing Program</u>, and is cosponsored by the <u>University of Pittsburgh Press</u>.

Central Asian Journal of Global Health

11.Marler E. Directory of apps for mobile phones by
academic discipline. [updated 2012 Jun 25; cited 2013 Mar
15];Availablefrom:
http://www.pitt.edu/~super1/globalhealth/appsMobilePhones.h
tm.

This work is licensed under a Creative Commons Attribution 3.0 United States License.



This journal is published by the <u>University Library System</u> of the <u>University of Pittsburgh</u> as part of its <u>D-Scribe Digital Publishing Program</u>, and is cosponsored by the <u>University of Pittsburgh Press</u>.

Figure 1: The countries of Central Asia



This work is licensed under a Creative Commons Attribution 3.0 United States License.



This journal is published by the <u>University Library System</u> of the <u>University of Pittsburgh</u> as part of its <u>D-Scribe Digital Publishing Program</u>, and is cosponsored by the <u>University of Pittsburgh Press</u>.

Table 1: The rate of publication for the Central Asian countries and their ranking worldwide.⁶

Country	Ranking	Number of scientific publications
Uzbekistan	80	6021
Kazakhastan	91	4153
Krygyzstan	141	735
Tajikistan	145	676
Turkmenistan	186	123

This work is licensed under a Creative Commons Attribution 3.0 United States License.

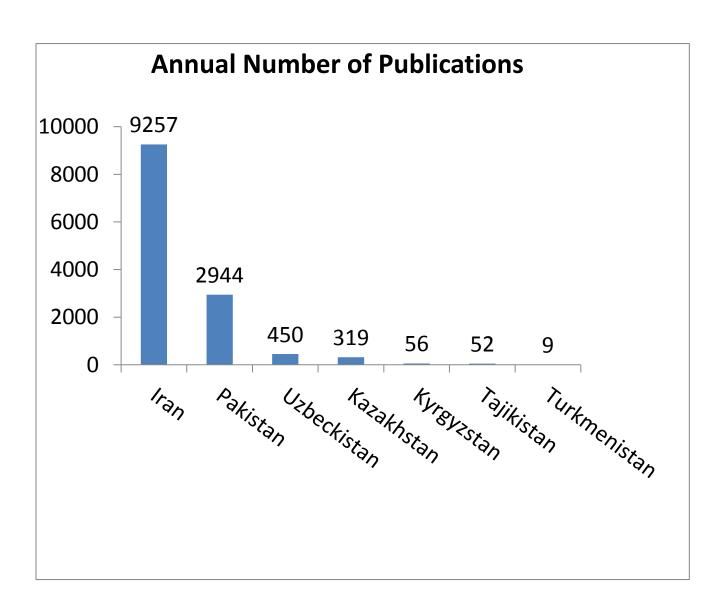
This journal is published by the <u>University Library System</u> of the <u>University of Pittsburgh</u> as part of its <u>D-Scribe Digital Publishing Program</u>, and is cosponsored by the <u>University of Pittsburgh Press</u>.



Central Asian Journal of Global Health

Volume 2, No. 1 (2013) | ISSN 2166-7403 (online) | DOI 10.5195/cajgh.2013.46 | http://cajgh.pitt.edu

Figure 2: Comparison of number of publications from countries adjacent to Central Asia and the countries of Central Asia.⁶



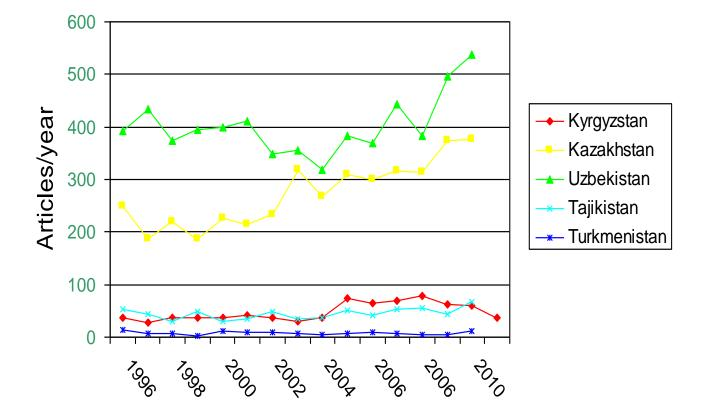
This work is licensed under a Creative Commons Attribution 3.0 United States License.



This journal is published by the <u>University Library System</u> of the <u>University of Pittsburgh</u> as part of its <u>D-Scribe Digital Publishing Program</u>, and is cosponsored by the <u>University of Pittsburgh Press</u>.





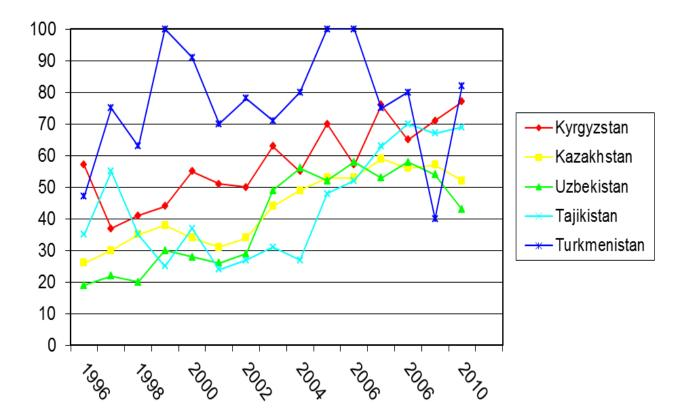


This work is licensed under a Creative Commons Attribution 3.0 United States License.



This journal is published by the <u>University Library System</u> of the <u>University of Pittsburgh</u> as part of its <u>D-Scribe Digital Publishing Program</u>, and is cosponsored by the <u>University of Pittsburgh Press</u>.

Figure 4: The percentage of articles written in the Central Asian countries which are written with a co-author from another country.⁶



% with more than one country

This work is licensed under a Creative Commons Attribution 3.0 United States License.



This journal is published by the <u>University Library System</u> of the <u>University of Pittsburgh</u> as part of its <u>D-Scribe Digital Publishing Program</u>, and is cosponsored by the <u>University of Pittsburgh Press</u>.

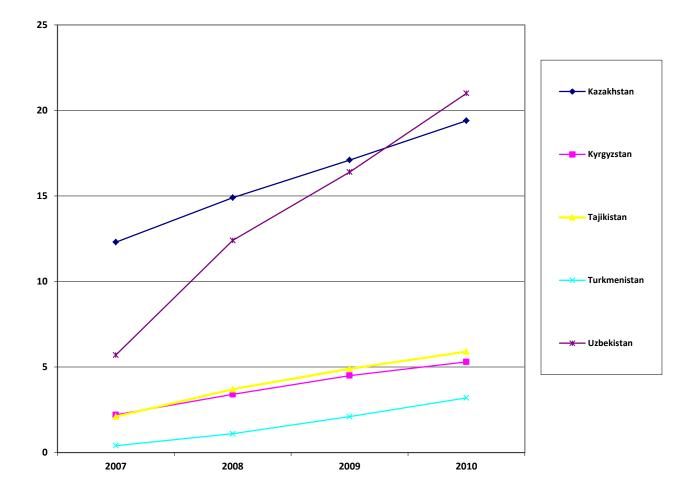


Figure 5: The number of cell phone subscriptions (in millions) for each of the Central Asian countries.¹⁰

This work is licensed under a Creative Commons Attribution 3.0 United States License.



This journal is published by the <u>University Library System</u> of the <u>University of Pittsburgh</u> as part of its <u>D-Scribe Digital Publishing Program</u>, and is cosponsored by the <u>University of Pittsburgh Press</u>.